

Divina

Design by Estel R&D

Divina is a padded foamed polyurethane chair, which can be customized as far as upholstery - fabric or leather - and base: - 4-leg wood or metal base, cross-shaped base and 5-spoke on castors.





TECHNICAL FEATURES



Shell

Cold foamed shell.

Upholstery

Fabric cat. B-F-G-L, leather, extra leather.

Base

- 4 legs base: tubular frame, diameter 12 mm or in wood.
- Swivel 4 star base: metallic central frame, diameter 40 mm.
- 5 Star base with gas piston: star base in polished aluminum, self-braking, hard or soft rubber, swivel castors.
- Also available with caps.

Mechanisms

Harmonic, with an oscillating movement which increases the comfort.

Fixed plate.

Coffee tables

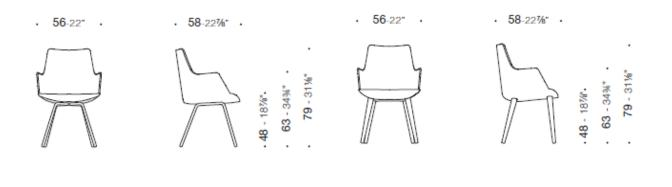
Top is in sablè lacquered finishes.

Structure is in Carbon Glacé or Whine Snow powder coated or chromed metal.



ESTEL /////

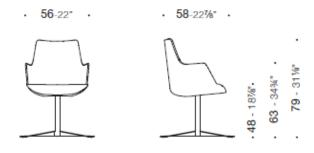
DIMENSIONS



Divina, 4 legs chair

Divina, chair with 4 wooden legs





Divina, chair with 5-star base

Divina, chair with swivel 4-star legs

τт

ESTEL


ACCESSORIES

JT 0

LT Coffee table - accessory for swivel 4 star-based

RT Coffee table – accessory for swivel 4 star-based





Divina with 4 metal legs.

4





Divina with 4 wooden legs

a and the second

Divina family.



CERTIFICATIONS

In conformity to:

• UNI 9175 - 1IM Fire resistance. Medley fabric.



HEADQUARTER

Estel Group srl Via Santa Rosa 70 36016 Thiene (VI) – Italy Tel. +39 0445 389611 Fax +39 0445 808801 www.estel.com

The information shown is based on the latest published pricelists. Estel reserves the right to make any necessary changes to the products shown at any time without notice.

ESTEL rev. 02_06/2020