



Design by ADP

Easy-B is a family of office and lobby chairs, which allows completely furnishing a given large-seize environment in the same style: from workstations to the waiting area. The plastic structure of the backrest can be upholstered with breathable fabric or mesh, to ensure the right lumbar support. Design and synchro self-fit mechanism make Easy-B compliant with the most restrictive ergonomic standards.

Easy-B is also available in the version with supporting mesh seat. This solution makes the chair totally breathable.









EASY-B WITH MESH OR PADDED BACKREST

Seat

Nylon structure with gloss fi nish shell reinforced with metal bars for connecting armrests. 30 kg/mc cold-pressed polyurethane foam padding and leather, fabric.

Backrest

The bearing frame is in fi bre-charged polypropylene, while the lumbar support cushion, with 70 mm adjustment range, is in low density polyurethane foam.

The backrest is available in:

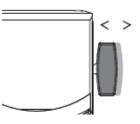
- Rice Grain self-supporting mesh;
- Confort mesh: in high strength, 55% polyester and 45% polyamide;
- Padded: with bearing structure in mesh, padded with low density open cellspolyurethane and upholstered in leather or fabric.

Upholstery

Confort mesh, Rice Grain mesh, fabric cat. B-F-G-L, leather, extra leather.







2D adjustable armrest

4D adjustable armrest (in addition to 2D movements)

Armrests

- 2D adjustable version (height and depth);
- 3D adjustable (height, width and depth);

According to the seating version, the armrests can be in polypropylene, nylon or in nylon with support in polished aluminum for polished aluminium version; upper armrests in soft polyurethane.

Base

The 65 cm diameter base is available in polyamide or aluminum. The selfbraking swivel castors \emptyset 65 are made of soft or hard rubber. Also available with caps.

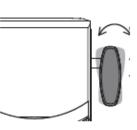
Mechanism and adjustments

Syncro system allows the angle adjustment between the seat and the backrest in 4 different positions. It is equipped with shock-absorbing lock;

Autofi t syncro (self-weighing) which automatically adjusts the backrest tension based on the weight of the person.







2D adjustable armrest

4D adjustable armrest (in addition to 2D movements)

EASY-B SELFSUPPORTING MESH SEAT AND BACKREST

Seat

structure in reinforced polypropylene with integrated side shift and armrests connection. The seat is in Rice Grain selfsupporting mesh.

Backrest

The bearing frame is in fi bre-charged polypropylene, while the lumbar support cushion, with 70 mm adjustment range, is in low density polyurethane foam. The backrest is available in self supporting light grey and black Rice Grain mesh; for dark grey, teal and orange versions is required 40 units minimum order quantity.

Base

The 65 cm diameter base is available in polyamide or aluminum. The selfbraking swivel castors ø 65 are made of soft or hard rubber. Also available with caps..

Mechanism and adjustments

Syncro system allows the angle adjustment between the seat and thebackrest in 4 different positions. It is equipped with shock-absorbing lock.

Armrests

- 2D adjustable version (height and depth);
- 4D adjustable (height, width, depth and rotation)







EASY-B ON SLED

Structure

Tubolar molded black powder-coated or chromed metal structure.

Armrests

Fixed armrests are integrated to the structure.

Seat

Nylon structure with polyurethane foam padding and leather, fabric.

Backrest

The bearing frame in fibre-charged polypropylene is available in black or white version. Fixed lumbar support.

The backrest is available in:

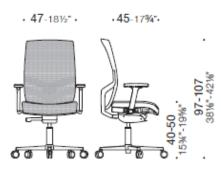
- Confort mesh: in high strength, 55% polyester and 45% polyamide;
- Padded: with bearing structure in mesh, padded with low density open cells polyurethane and upholstered in leather or fabric.

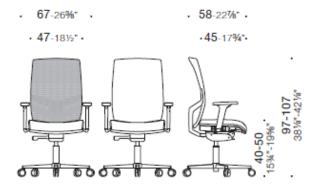
Upholstery

Confort mesh, fabric cat. B-F-G-L, leather, extra leather

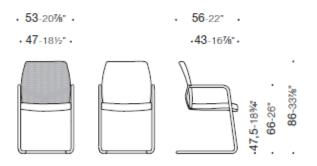
ESTEL ////

DIMENSIONS





Easy-B, chair in Rice Grain selfsupporting mesh Easy-B, chair with backrest in Confort mesh or padded



Easy-B, chair on sled with backrest in Confort mesh or padded



Headrest for chair on castors.



MECHANISMS AND ADJUSTMENTS





Height adjustment - standard





Lumbar support adjustment - standard

Seat depth adjustment - optional





Easy-B with mesh backrests and white structure.



Easy-B with mesh backrests.



CERTIFICATIONS

UNI 9175 - 1IM Fire resistance - King fabric.

8



HEADQUARTER

Estel Group srl Via Santa Rosa 70 36016 Thiene (VI) – Italy Tel. +39 0445 389611 Fax +39 0445 808801 www.estel.com

The information shown is based on the latest published pricelists. Este lreserves the right to make any necessary changes to the products shown at any time without notice.

ESTEL rev. 04_06/2020